

aiWARE: THE LEADING ENTERPRISE AI PLATFORM

Investor Presentation | November 2022

Copyright © 2022 Veritone, Inc. Trademarks are the property of their respective owners All information as of September 30, 2022, unless noted otherwise.

FORWARD LOOKING STATEMENTS & DISCLAIMERS

This presentation of Veritone, Inc. (the "Company") contains forward-looking statements that involve substantial risks and uncertainties. The words "anticipate," "believe," "estimate," "expect," "intend," "may," "plan," "predict," "project," "target," "potential," "would," "could," should," and similar expressions are intended to identify forward-looking statements, although not all forward-looking statements contain these identifying words. We may not actually achieve the plans, intentions or expectations disclosed in our forward-looking statements, and you should not place undue reliance on our forward-looking statements. Actual results or events could differ materially from the plans, intentions and expectations disclosed in the forward-looking statements we make. The forward-looking statements contained in this presentation reflect our current views with respect to future events.

Forward-looking statements represent our management's beliefs and assumptions only as of the date of this presentation. We have included important factors in the cautionary statements included in the Annual Report on Form 10-K and other periodic reports that we have filed with the Securities and Exchange Commission (the "SEC"), particularly in the Risk Factors sections, that we believe could cause actual results or events to differ materially from the forward-looking statements that we make. Those factors include, but are not limited to: our ability to expand our aiWARE SaaS business; declines or limited growth in the market for Al-based software applications and concerns over the use of Al that may hinder the adoption of Al technologies; our requirements for additional capital to support our business growth, and the availability of such capital on acceptable terms, if at all; our reliance upon a limited number of key customers for a significant portion of our revenue; fluctuations in our results over time; the impact of seasonality on our business; our ability to manage our growth, including through acquisitions and our further expansion into international operations; our ability to enhance our products and introduce new products that achieve market acceptance and keep pace with technological developments; actions by our competitors, partners and others that may block us from using the technology in our aiWARE platform, offering it to for free to the public or making it cost prohibitive to continue to incorporate their technologies into our platform; and interruptions, performance problems or security issues with our technology and infrastructure, or that of our third party service providers. Except as required by law, we assume no obligation to update these forward-looking statements publicly, or to update the reasons why actual results could differ materially from those anticipated in the forward-looking statements, even if new information becomes available in the future.

Before you invest, you should read the Company's Annual Report on Form 10-K, Quarterly Report on Form 10-Q and the other documents the Company has filed with the SEC for more complete information about the Company. You may obtain these documents for free on the Company's website or by visiting EDGAR on the SEC website at www.sec.gov.

In addition to the Company's GAAP financial results, this presentation also includes certain non-GAAP financial measures. Tables detailing the items excluded from these non-GAAP financial measures and reconciling such non-GAAP financial measures with the most directly comparable GAAP financial measures are included in the Appendix.

The Company has provided these non-GAAP financial measures because management believes such information to be important supplemental measures of performance that are commonly used by securities analysts, investors and other interested parties in the evaluation of companies in its industry. Management also uses this information internally for forecasting and budgeting.


These non-GAAP financial measures should not be considered as an alternative to net income (loss), operating income (loss) or any other financial measures so calculated and presented, nor as an alternative to cash flow from operating activities as a measure of liquidity. Other companies (including the Company's competitors) may define these non-GAAP measures differently. These non-GAAP measures may not be indicative of the historical operating results of the Company or predictive of potential future results. Investors should not consider these non-GAAP financial measures in isolation or as a substitute for analysis of the Company's results reported in accordance with GAAP.

This presentation also contains information using industry publications that generally state that the information contained therein has been obtained from sources believed to be reliable, but such information may not be accurate or complete. While we are not aware of any misstatements regarding the information from these industry publications, we have not independently verified any of the data from third-party sources nor have we ascertained the underlying economic assumptions relied on therein.



VERITONE – IMPOSSIBLE IS OUTDATED

Veritone is a leader in enterprise AI software, services, and applications, helping companies transform their operations and solve the complexities of digital information today. With our AI solutions and rich partner ecosystem, our customers can address their current and future challenges, empowering them to run more efficiently, accelerate decision making, and gain a competitive edge.



Founded in

2014

NASDAQ:

VERI

79 Issued U.S. & Foreign Patents + 50 Pending Applications

705+

Employees

618+

SaaS customers including major media & entertainment names

100+

Partners including Amazon, Google, Microsoft, Oracle, Snowflake

NASDAQ: VERI

VERITONE AT A GLANCE

OVERVIEW

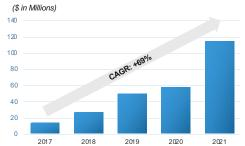
- Veritone's operating system for artificial intelligence, aiWARE[™], orchestrates a diverse ecosystem of machine learning models to transform audio, video, text, and other unstructured data sources into actionable intelligence
- Multi-faceted aiWARE[™] platform capable of listening, watching, analyzing, and optimizing the world's information and infrastructure 24/7/365
- Cognition behind aiWARE[™] is being used extensively across major Commercial Enterprises and Government & Regulated Industries customers today, driving down the cost, complexity and time to develop, deploy and distribute cognitively enabled applications across any cloud or on-premise infrastructure
- Industry-leading partners and customers





Q3 2022 KEY INDICATORS SEEING MOMENTUM

5 - Year Revenue Performance⁽¹⁾



* Definitions provided on the Supplemental Financial Information slide in the Appendix. (1) Includes contribution from PandoLogic starting in 9/14/2021.

Quarterly Revenue Growth⁽¹⁾


(\$ in Millions)



RECENT BUSINESS MOMENTUM & KEY WINS



OVERVIEW VIDEO



https://vimeo.com/716903836

INVESTMENT HIGHLIGHTS

Leading Operating System for Artificial Intelligence (AI) Driving Enterprise AI Transformation

Extensible Platform Supported by Large and Growing Enterprise AI Market



Sustained Growth Through Product Innovation and Accelerated by Strategic Inorganic Opportunities

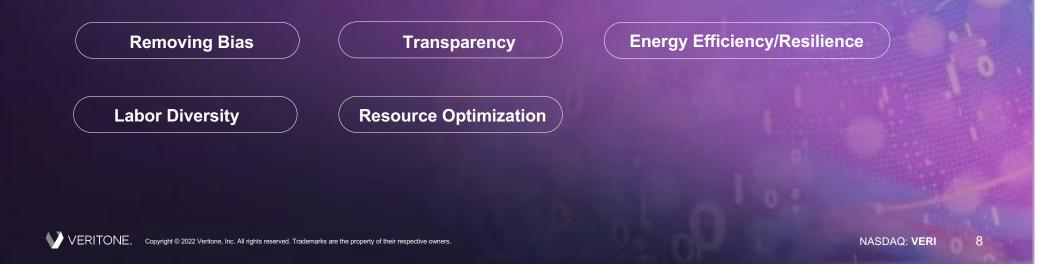
Critical Enterprise Solutions with Growing, and Attractive, Blue Chip Customer base

Founder-Led Entrepreneurial Management Team with Extensive Experience in Building "Data-Centric" Businesses

YoY Growth Coupled with Attractive Financial Model and High Gross Margins

VERITONE MISSION

Veritone is a leading enterprise AI software and services provider that activates the digital transformation of organizations. Our mission is to simply create a better world. One that is safe, dynamic, transparent, and innovative. The AI platform, aiWARE, a leading proprietary operating system (OS) for AI, was designed to achieve this mission. By acting as the foundation for companies across multiple sectors, aiWARE enables the creation of enterprise-scale AI solutions and bespoke applications for customers and partners across industries.



EXTENSIBLE AI PLATFORM ACCELERATING DIGITAL TRANSFORMATION

Veritone's proven Enterprise AI platform, aiWARE[™], is the foundation upon which Veritone has helped customers and partners:

BUILD

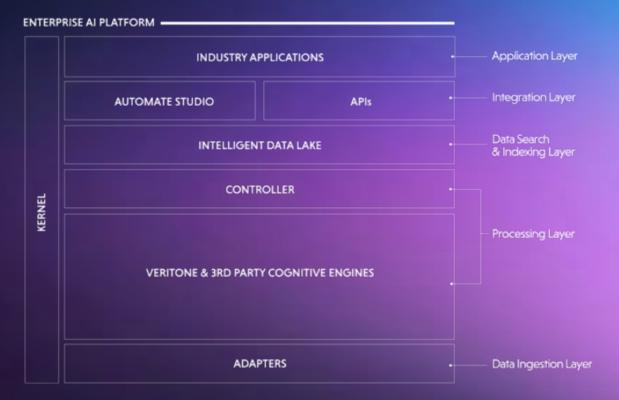
Al-powered solutions and applications faster and cost-effectively

ACCELERATE


Al enterprise implementation and adoption, increasing operational efficiency

LEVERAGE

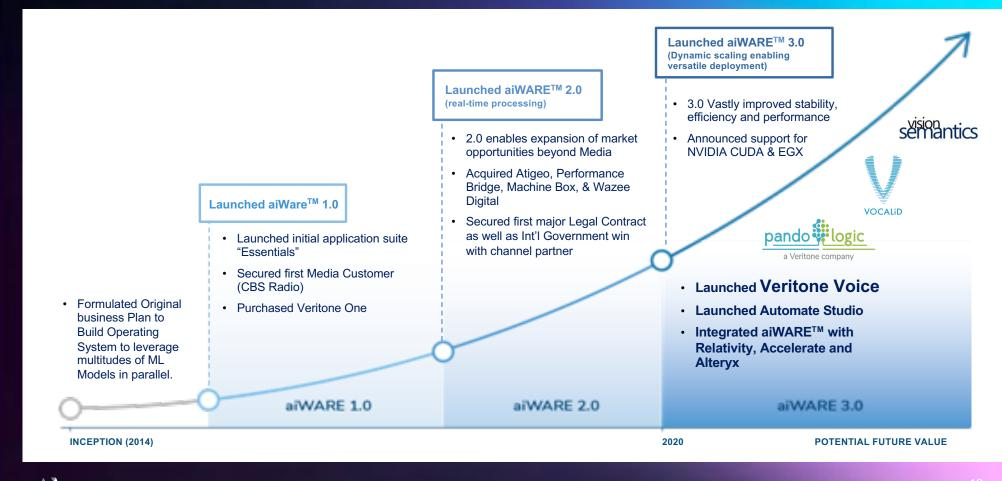
A vast ecosystem of proprietary and third-party Al models with minimal integration costs



UNSTRUCTURED DATA PRESENTS LARGE MARKET OPPORTUNITY



STRATEGIC PRODUCT GROWTH ACCELERATED BY INORGANIC EXPANSION



COMMERCIAL ENTERPRISE SOLUTIONS

Built to Solve Your Business Challenges

Veritone is helping some of the world's most recognizable brands close the gap between traditional enterprise software and cognitive insights enabled by AI solutions and bespoke applications, empowering greater efficiencies, accelerating decision making and driving revenue growth

Data Insight

Gain value from your video, audio, images, text, and data through metadata extraction, search, and visualization, enhancing customer support and system integrations

Talent Acquisition

Increase the number of qualified applicants, decrease the time to find and hire the best candidates, while removing inefficient HR processes



Content Management & Monetization

Unlock the full potential of your content efforts with AI-powered DAM and synthetic voice creation

Media Intelligence

Provide proof-of-performance metrics for broadcast-to-web attribution while tracking all of your content to make it easier to reuse, provide airchecks and validate sponsorships

Enterprise AI for the Metaverse

A suite of solutions including synthetic Voice and Avatars to extend reach and value for both the Real and Digital worlds



VERITONE MANAGED SERVICES

Full-service performance advertising

agency utilizing aiWARE[™] actionable

intelligence and leader in the digital

VERITONE ONE.

influencer

Veritone Licensing

rightsholders

TABLE ROCK

Premiere social media Team of experts and proprietary AI influencer management help find footage, rights and and content production clearances for content buyers and company.

GOVERNMENT & REGULATED INDUSTRIES

Government Solutions

Veritone works with some of the largest federal, state, and local government agencies, solving problems of transparency, compliance, and inefficiencies with AI solutions and bespoke applications

Data Insight

Gain value from video, audio, images, text, and data through metadata extraction, search, and visualization, enhancing customer support and system integrations



Biometric Identification

Authenticate users identify callers and suspects by recognizing voices and faces in videos, images, and calls



Recruitment

Increase the number of qualified applicants, decrease the time to find and hire the best candidates, while removing inefficient HR processes



Redaction

Save time and costs while freeing up valuable resources by using Veritone Al to automate the redaction of sensitive information within audio, video and image-based evidence



Legal and contact center teams, automate manual work with near-realtime transcription and translation of any data source



Track persons of interest across videos without using PII.



GOVERNMENT & REGULATED INDUSTRIES (CONT'D)

Energy Solutions

Veritone is empowering energy companies with the technology to prepare for changing business models and help the world obtain more efficient energy systems and infrastructure



Real-time Forecasting

Al-powered Forecaster generates highly accurate energy demand, supply and price forecasts using historical and real time data modeling of predicted weather, power demand and DER device data.



Distributed Energy Resources

Distributed AI agents ensure optimal economic dispatch of energy between multiple Distributed Energy Resources (DERs) allowing for autonomous, continuous operation when portions of the grid fail.



Solar Smoothing

The Al-driven Optimizer leverages battery storage for solar smoothing to confidently supplement the gaps in solar power, while minimizing maintenance costs and increasing reliability of solar generation.

Voltage & VAR Optimization

Controls the flow of power on the distribution system to increase efficiency and reliability, reduce distribution energy losses, and accommodate new power flows, such as those originating from distributed generation





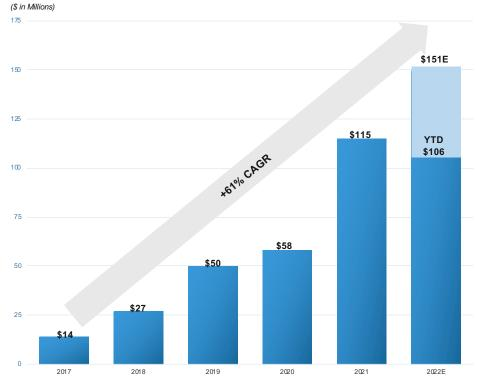




FINANCIAL UPDATE

STRONG FINANCIAL PERFORMANCE

Track Record of Driving Sustained Revenue Growth⁽¹⁾



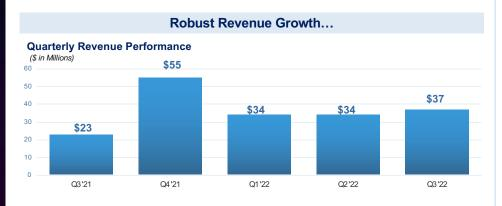
Attractive Financial Profile: Growth & Profitability⁽²⁾

	Pro Forma Q3 '22 Financial Metrics	
Top Line	Total Revenue Growth (Y/Y)*	5%
Top	Software Product & Services Growth (Y/Y)*	(5%)
bility	Non-GAAP Gross Margin	81%
Profitability	Non-GAAP Net Income Margin	(16%)
Customers	Gross Revenue Retention*	90%+
Custo	Ending Software Customers*	618

* For more information, see the Supplemental Financial Information and applicable reconciliations slides in the Appendix. (1) Financial results for the period ending 12/31/2021 include contribution from PandoLogic starting in 9/14/2021. Revenue Estimates Represent the midpoint of Management's Guidance Range provided November 8, 2022. (2) Pro Forma financial metrics (unaudited) assume January 1, 2021 ownership of PandoLogic.

BUSINESS & FINANCIAL SUMMARY

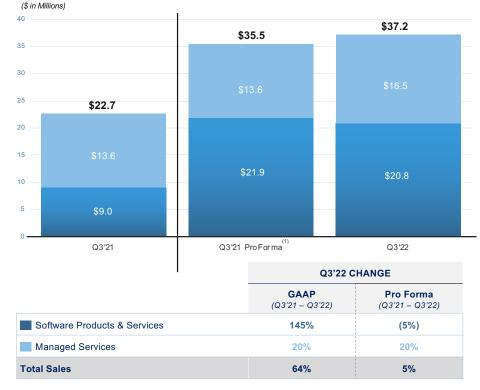
Trailing 5 Quarters Financial Performance



Non-GAAP Profitability



Q3'22 Revenue Summary



(1) Non-GAAP Net Income (Loss) and Pro Forma Revenue are non-GAAP financial measures. See appendix for reconciliations to their most directly comparable GAAP measures.

THIRD QUARTER 2022 REVENUE – SUMMARY

				Q3'22 (HANGE
(\$ in Thousands)	Q3'21	Q2'22	Q3'22	Q/Q	Y/Y
Commercial Enterprise					
Software Products & Services	\$8,069	\$17,508	\$19,801	13%	145%
Managed Services	\$13,628	\$15,856	\$16,381	3%	20%
Subtotal	\$21,697	\$33,364	\$36,182	8%	78%
Government & Regulated Industries					
Software Products & Services	\$958	\$871	\$1,037	19%	8%
Managed Services	-	-	-		
Subtotal	\$958	\$871	\$1,037	19%	8%
Total Sales	\$22,655	\$34,235	\$37,219	9%	64%

Note: Software Product & Services previously aiWARE™ SaaS Solutions. Managed Services previously Advertising and aiWARE™ Content Licensing.

BALANCE SHEET SUMMARY

(\$ in Thousands)	<u>September 30, 2022</u>
Cash and Cash Equivalents	\$196,071
Current Assets	\$322,770
Total Assets	\$469,791
Current Liabilities	\$185,808
Total Liabilities	\$399,018
Stockholders' Equity	\$70,773
Common Shares Outstanding (excluding options, RSUs and warrants as of September 30, 2022)	36,322,465



APPENDIX

PRO FORMA HISTORICAL FINANCIALS

VERITONE, INC. PRO FORMA INCOME STATEMENT (UNAUDITED)

(in thousands)

	Q1'21		Q2'21		Q3'21		Q4'21	Q1'22	Q2'22	Q3'22
Software Products & Services	\$	10,183	\$ 20,072	\$	21,860	\$	40,223	\$ 18,167	\$ 18,379	\$ 20,812
Managed Services		13,610	13,626		13,627		14,926	16,240	15,856	16,384
Total Revenue	\$	23,793	\$ 33,698	\$	35,487	\$	55,149	\$ 34,407	\$ 34,235	\$ 37,196
		5 970	5 70 (C 2 01			< 0 00	6 705	7.007
Cost of Revenue		5,270	5,726		6,301		6,267	6,923	6,705	7,097
Gross Profit	\$	18,523	\$ 27,972	\$	29,186	\$	48,883	\$ 27,484	\$ 27,530	\$ 30,099
Gross Margin		78%	83%		82%		89%	80%	80%	81%
Total Operating Expenses		49,482	33,070		33,596		57,006	48,287	31,103	33,710
Operating Income (Loss)		(30,959)	(5,098)		(4,410)		(8,123)	(20,803)	(3,573)	(3,611)
$O(1 (I))/\Gamma$		1.67	1 7 4 1		10 527		2.025	1 107	(1.001)	(25)
Other (Income) / Expense		167	1,741		19,537	_	2,835	1,186	(1,231)	(35)
Add Back:		26,721	8,849		27,855		27,924	16,818	(4,841)	(2, 140)
Non-GAAP Net Income (Loss)	\$	(4,406)	\$ 2,009	\$	3,908	\$	16,966	\$ (5,171)	\$ (7,183)	\$ (5,716)



ANNUAL GAAP TO NON-GAAP RECONCILIATION

VERITONE, INC. RECONCILIATION OF NON-GAAP NET INCOME (LOSS) TO GAAP NET LOSS

(Unaudited, in thousands)

	2017	2018	<u>2019</u>	<u>2020</u>	2021	<u>2022 E</u>
GAAP net loss	\$ (59,601)	\$ (61,104)	\$ (62,078)	\$ (47,876)	\$ (65,728)	(41,400)
Interest expense, net	496	-	-	9	538	5,100
Provision for (benefit from) income taxes	6	22	(1,452)	76	2,699	(1,300)
Depreciation and amortization	253	3,701	5,947	6,407	9,410	22,400
Stock-based compensation expense	16,089	14,383	19,402	19,539	40,063	19,700
Business realignment, severance and executive search costs ⁽¹⁾	-	-	279	145	349	400
Amortization of debt discounts and issuance costs	3,740	-	-	-	-	-
Warrant expense	5,790	207	-	102	-	-
Write-off of debt discounts and debt issuance costs at IPO	10,132	-	-	-	-	-
Change in fair value of warrant liability	(7,114)	(184)	(16)	200	-	
Gain on sale of asset	-	-	-	(56)	-	-
State sales tax reserve	-	-	-	818	306	-
Stock offering costs	-	-	-	27	-	-
Lease exit charges ⁽²⁾	-	-	-	16	3,367	-
Change in fair value of Contingent consideration	-	-	-	-	13,130	(21,000)
Costs associated with unsolicited acquisition proposal	-	116	-	-	-	-
Performance Bridge earn-out fair value adjustment	-	-	139	-	-	-
Machine Box contingent payments	-	1,386	1,600	-	-	-
Acquisition, due diligence, and integration-related costs	-	2,427	-	-	2,698	1,600
Non-GAAP net income (loss)	\$ (30,209)	\$ (39,046)	\$ (36,179)	\$ (20,593)	\$ 6,832	\$ (14,500)

⁽¹⁾ Business realignment, severance and executive search costs consists of severance and executive search costs in 2022 and 2021 and business realignment and officer severance costs in 2020 and 2019.

⁽²⁾ Lease exit charges consists of charges related to a sublease in 2021 and lease termination charges in 2020.

Note: GAAP net loss and non-GAAP net income (loss) figures FY 2022 reflect the midpoint of the Company's financial guidance provided November 8, 2022.

QUARTERLY GAAP TO NON-GAAP RECONCILIATION

VERITONE, INC. RECONCILIATION OF NON-GAAP NET LOSS TO GAAP NET LOSS (Unaudited in thousands)

	(Unaudite	a, in thous	anus)					
	Q1:2021	Q2:2021	Q3:2021	Q4:2021	Q1:2022	Q2:2022	Q3:2022	Q4:2022 E
GAAP net loss	\$ (30,567)	\$ (12,715)	\$ (11,401)	\$ (10,958)	\$ (22,129)	\$ (3,253)	\$ (4,886)	\$ (11,100)
Interest expense, net	-	-	-	538	1,182	1,183	1,305	1,400
Provision for (benefit from) income taxes	22	55	396	2,226	138	(1,607)	26	100
Depreciation and amortization	1,253	1,157	1,779	5,221	5,214	5,456	5,824	5,900
Stock-based compensation expense	21,610	6,609	5,271	6,573	4,816	4,661	5,102	5,100
Business realignment, severance and executive search costs ⁽¹⁾	257	92	-	-	-	-	365	-
Warrant expense	-	-	-	-	-	-	-	-
Write-off of debt discounts and debt issuance costs at IPO	-	-	-	-	-	-	-	-
Change in fair value of warrant liability	-	-	-	-	-	-	-	-
Change in fair value of contingent consideration	-	-	213	12,830	5,045	(13,830)	(14,291)	2,100
Gain on sale of asset	-	-	-	-	-	-	-	-
State sales tax reserve	138	146	22	-	-	-	-	-
Stock offering costs	-	-	-	-	-	-	-	-
Lease exit charges ⁽²⁾	3,367	-	-	-	-	-	-	-
Acquisition, due diligence, and integration-related costs		735	1,426	537	561	207	839	-
Non-GAAP net loss	\$ (3,920)	\$ (3,921)	\$ (2,294)	\$ 16,967	\$ (5,173)	\$ (7,183)	\$ (5,716)	\$ 3,500

⁽¹⁾ Business realignment, severance and executive search costs consists of severance and executive search costs in 2022 and 2021 and business realignment and officer severance costs in 2020.

⁽²⁾ Lease exit charges consists of charges related to a sublease in 2021 and lease termination charges in 2020.

Note: GAAP net loss and non-GAAP net income (loss) figures for Q4 2022 reflect the midpoint of the Company's financial guidance provided November 8, 2022.

QUARTERLY GAAP TO NON-GAAP RECONCILIATION

VERITONE, INC. RECONCILIATION OF PRO FORMA REVENUE TO REVENUE AND CALCULATION OF AAR (in thousands)

		Quarter Ended												
	Mar 31,		Mar 31, Jun 30,			Sept 30,	Dec 31,			Mar 31,		Jun 30,	:	Sept 30,
	2021		2021		2021		2021		2022		2022			2022
Software Products & Services Revenue	\$	4,685	\$	5,580	\$	9,027	\$	40,223	\$	18,167	\$	18,379	\$	20,812
PandoLogic Revenue ⁽¹⁾		5,498		14,492		12,833		_		_		_		
Software Revenue - Pro Forma	\$	10,183	\$	20,072	\$	21,860	\$	40,223	\$	18,167	\$	18,379	\$	20,812
Managed Services Revenue		13,610		13,626		13,628		14,926		16,240		15,856		16,384
Total Pro Forma Revenue	\$	23,793	\$	33,698	\$	35,488	\$	55,149	\$	34,407	\$	34,235	\$	37,196

		Trailing Twelve Months Ended												
	1	Mar 31,	Jun 30,		Sept 30,		Dec 31,		Mar 31,		Jun 30, 2022			Sept 30,
		2021		2021		2021		2021		2022				2022
Software Products & Services Revenue	\$	15,439	\$	18,017	\$	23,693	\$	59,515	\$	72,997	\$	85,796	\$	97,581
PandoLogic Revenue ⁽¹⁾		50,283		57,262		59,292		32,824		27,325		12,833		_
Software Revenue - Pro Forma	\$	65,722	\$	75,279	\$	82,985	\$	92,339	\$	100,322	\$	98,629	\$	97,581
Managed Services Revenue		43,845		52,019		53,279		55,789		58,419		60,546		63,406
Total Pro Forma Revenue	\$	109,567	\$	127,298	\$	136,264	\$	148,128	\$	158,741	\$	159,175	\$	160,987
(1) Represents PandoLogic, Ltd. revenue pri Average Number of Software Customers - Pro Form		quisition of]	PandoL	ogic on Sept	tember	14, 2021.								
Average Number of Software Customers - 110 Point	14	220		272		200		142		105		520		
		330		372		399		442		485		529		575
Average Annual Revenue (AAR)	\$	199	\$	203	\$	208	\$	209	\$	207	\$	187	\$	170

SUPPLEMENTAL FINANCIAL INFORMATION

"Ending Software Customers" includes Software Products & Services customers as of the periods presented with trailing twelve-month revenues in excess of \$2,400 for both Veritone, Inc. and PandoLogic and/or deemed by us to be under an active contract for the applicable periods.

"Total New Bookings" represents the total fees payable during the full contract term for new contracts received in the quarter (including fees payable during any cancellable portion and an estimate of license fees that may fluctuate over the term), excluding any variable fees under the contract (e.g., fees for cognitive processing, storage, professional services and other variable services)

"Gross Revenue Retention" is calculated by dividing the total customer retained revenue for Software Products & Services at the end of the specified quarter by the total customer revenue for Software Products & Services at the beginning of such quarter. This measures quarterly revenue lost from customer base, which we believe is our best indicator of customer retention.

"Software Revenue - Pro Forma" includes historical Software Products & Services revenue for the periods presented of each of Veritone, Inc. and PandoLogic Ltd. (unaudited) and presents such revenue on a combined Pro Forma basis treating PandoLogic Ltd. as owned by Veritone, Inc. since January 1, 2021.

THE VERITONE aiWARE[™] PLATFORM

Transform audio, video, text, and other data sources into actionable intelligence

FAST TO MARKET

"OS for AI" ecosystem of hundreds of best-of-breed, ready-to-deploy AI engines

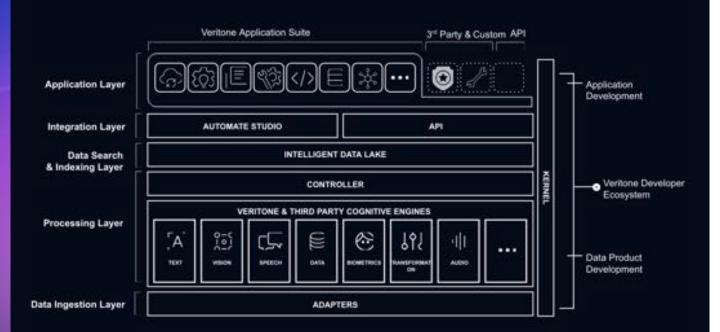
FUTURE PROOF

Single development interface for your apps, across Al engine vendors

ACCESSIBLE Low-code workflows for BAs and citizen developers

SCALABLE

Scalable to handle massive amounts of video and audio, data in near real time

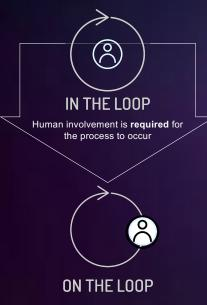


ENTERPRISE AI PLATFORM WITH CUSTOMER-FOCUSED ALIGNMENT



STRATEGIC RATIONALE FOR PANDOLOGIC

Veritone has been focused on the promise of moving humans from "In the Loop" to "On the Loop"



Machines do the bulk of the work. Human involvement becomes a check, to ensure processes are running normally and to verify accuracy

Creates leading AI + Human Capital Management software and SaaS solutions for employers requiring more efficient, unbiased and scalable hiring



integrated

in hiring

Expands market into HR and talent acquisition with leading multinational and Fortune 100 companies

Unlocks new growth and development

opportunities as the platforms are

Further utilizes AI to create deeper insight, transparency and efficiencies



Significantly diversifies SaaS



Instant accretion and financial scale to drive additional growth



