

Fourth Quarter and Year End Fiscal 2021 Results

Earnings Call Presentation

Safe Harbor for Forward-Looking Statements



This document contains "forward-looking statements" within the meaning of the Private Security Litigation Reform Act of 1995. All statements regarding the Company's business outlook, including the Company's GAAP and adjusted fiscal 2021 guidance; other plans; objectives; forecasts; goals; beliefs; business strategies; future events; business conditions; results of operations; financial position and business outlook and trends; and other information, may be forward-looking statements. Words such as "might," "will," "may," "could," "should," "estimates," "expects," "continues," "contemplates," "anticipates," "projects," "plans," "protential," "predicts," "intends," "believes," "forecasts," "future," "assumes," and variations of such words or similar expressions are intended to identify forward-looking statements. These statements are based on management's expectations and assumptions and are subject to risks and uncertainties that may cause actual results to differ materially from those expressed, or implied by, these forward-looking statements.

Factors that could cause actual results to differ materially from those contemplated by the forward-looking statements include: the Company's expectations regarding the potential impacts on the Company's business of the outbreak of the COVID-19 pandemic; the Company's success in obtaining, retaining and selling additional services to customers; the pricing of the Company's products and services; overall market and economic conditions, including interest rate and foreign currency trends, and technology trends; adverse global economic conditions and credit markets and volatility in the countries in which we do business; auto sales and related industry changes; competitive conditions; changes in regulation; changes in technology, security breaches, interruptions, failures and other errors involving the Company's systems; availability of skilled technical employees/labor/personnel; the impact of new acquisitions and divestitures; employment and wage levels; availability of capital for the payment of debt service obligations or dividends or the repurchase of shares; any changes to the Company's credit ratings and the impact of such changes on financing costs, rates, terms, debt service obligations, access to capital market and working capital needs; the impact of the Company's indebtedness, access to cash and financing, and ability to secure financing, or financing at attractive rates; the onset of or developments in litigation involving contract, intellectual property, competition, shareholder, and other matters, and governmental investigations; and the ability of the Company's significant costs.

There may be other factors that may cause the Company's actual results, performance or achievements to differ materially from those expressed in, or implied by, the forward-looking statements. The Company gives no assurances that any of the events anticipated by the forward-looking statements will occur or, if any of them do, what impact they will have on its results of operations and financial condition. You should carefully read the factors described in the Company's reports filed with the Securities and Exchange Commission ("SEC"), including those discussed under "Part I, Item 1A. Risk Factors" in its most recent Annual Report on Form 10-K and its most recent Quarterly Report on Form 10-Q for a description of certain risks that could, among other things, cause the Company's actual results to differ from any forward-looking statements contained herein. These filings can be found on the Company's website at https://investors.cdkglobal.com and the SEC's website at www.sec.gov.

All forward-looking statements speak only as of the date of this document even if subsequently made available by the Company on its website or otherwise. The Company disclaims any obligation to update or revise any forward-looking statements that may be made to reflect new information or future events or circumstances that arise after the date made or to reflect the occurrence of unanticipated events, other than as required by law.

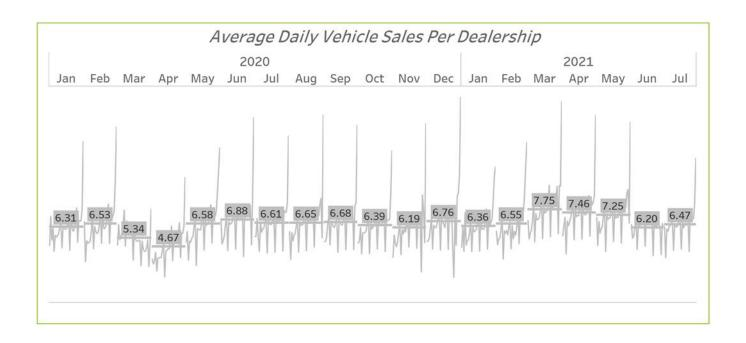




- Results for Continuing Operations:
 - Q4: Revenue of \$420 million, Adj. EBITDA of \$161 million and Adj. EPS of \$0.66
 - FY 2021: Revenue of \$1,673 million, Adj. EBITDA of \$650 million and Adj. EPS of \$2.57
- Record high number of total company sites and RPS
- 10th quarter in a row with year-over-year site growth in Auto; over 1% growth
- Fortellis transactions of 155 million for the year
- Acquired Roadster to boost modern retailing offerings
- Debuted FY 2022 guidance with accelerating revenue growth

CDK Data Trends – Vehicle Sales

January 1, 2020 through July 31, 2021



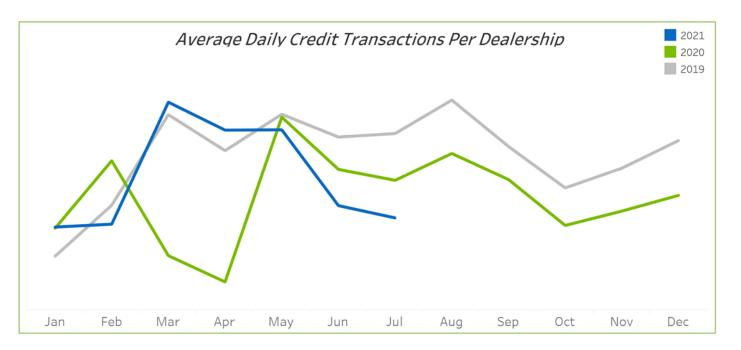
CDK Data Trends – Repair Orders

January 1, 2020 through July 31, 2021



CDK Data Trends – Credit Transactions

January 1, 2019 through July 31, 2021

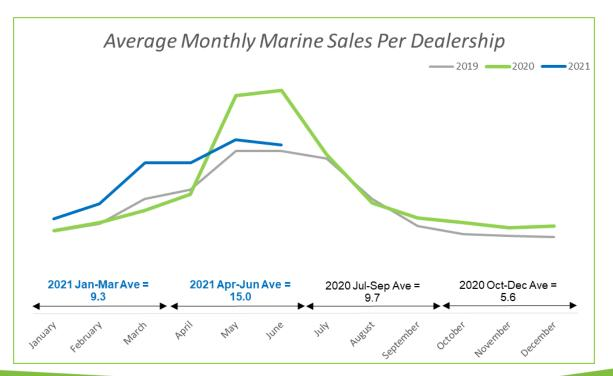






January 1, 2019 through June 30, 2021

Marine products include Boat and Personal Watercraft

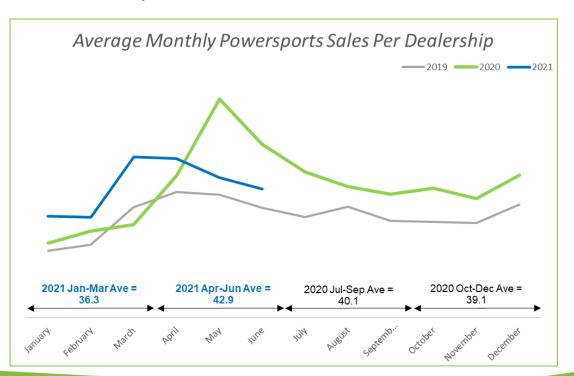




• CDK • Global.

January 1, 2019 through June 30, 2021

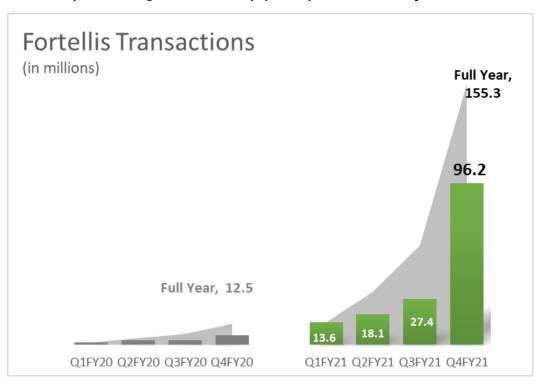
Powersports products include Motorcycle, ATV/UTV, Scooter and Snowmobile







Number of Transactions (exchanges of data) per quarter and year-to-date June 30, 2021



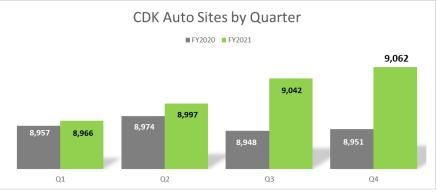


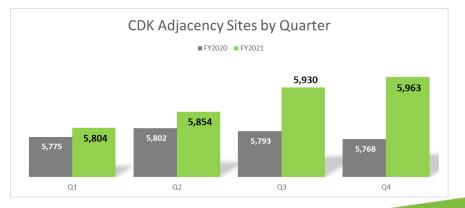






\$1,883 Adjacency RPS* 13% YoY



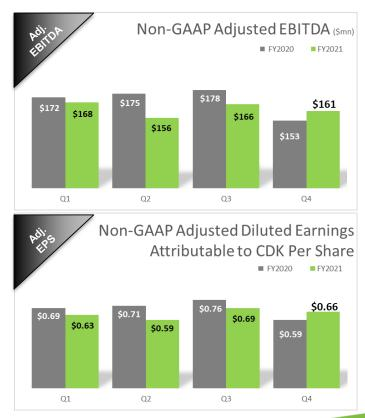




Q4 Fiscal 2021 CDK Earnings and EPS Trends









• CDK • Global.

CDK Global, Inc.

CDK Global, Inc. (\$ in million except per share)	(Q4 2021	Change from Q4 2020	FY2021	Change from FY2020
Revenue	\$	420.1	+12%	\$ 1,673.2	+2%
GAAP Earnings before income taxes		57.0	-25%	284.7	-24%
Non-GAAP Adjusted earnings before income taxes		113.9	+19%	439.2	-4%
GAAP Diluted earnings attributable to CDK per share		0.40	+8%	8.44	+396%
Non-GAAP Adjusted diluted earnings attributable to CDK per share		0.66	+12%	2.57	-7%
GAAP effective tax rate		36.3 %	1,880 bps	33.2 %	410 bps
Non-GAAP effective tax rate		26.1 %	260 bps	26.1 %	160 bps
GAAP Net earnings attributable to CDK		49.4	+8%	1,034.3	+398%
GAAP Net earnings attributable to CDK margin		11.8 %	-30 bps	61.8 %	4,910 bps
Non-GAAP Adjusted EBITDA		161.0	+5%	650.3	-4%
Non-GAAP Adjusted EBITDA margin		38.3 %	-240 bps	38.9 %	-240 bps





Given on August 17, 2021

CDK Global, Inc GAAP BASIS		
(\$ in million except per share)	GUIDANCE	
Revenue	\$1,780 - \$1,820	
GAAP Diluted earnings attributable to CDK per share	\$1.95 - \$2.15	
GAAP Net earnings attributable to CDK	\$235 - \$265	
GAAP Effective tax rate	27.5% - 28.5%	

CDK Global, Inc Non-GAAP BASIS (\$ in million except per share)	FY 2022 ADJ. GUIDANCE
Revenue	\$1,780 - \$1,820
Non-GAAP Adjusted diluted earnings attributable to CDK per share	\$2.70 - \$2.90
Non-GAAP Adjusted EBITDA	\$655 - \$685
Non-GAAP Adjusted effective tax rate	25.5% - 26.5%



Appendix





Within this presentation, we disclose certain financial measures for our consolidated results on both a GAAP and a non-GAAP (adjusted) basis. The non-GAAP financial measures disclosed should be viewed in addition to, and not as an alternative to, results prepared in accordance with GAAP. Our use of each of the following non-GAAP financial measures may differ from similarly titled non-GAAP financial measures presented by other companies, and other companies may not define these non-GAAP financial measures, or reconcile them to the comparable GAAP financial measures, in the same way. A reconciliation between the following non-GAAP measures and their most comparable GAAP measure and an explanation of why management believes the non-GAAP measures are useful for both management and investors can be found at the end of the press release posted to our Investor Relations website, https://investors.cdkglobal.com, in the "Financial Information" section and furnished by us to the SEC on August 17, 2021.

Non-GAAP (Adjusted) Financial Measure	Comparable GAAP Financial Measure
Adjusted earnings before income taxes	Earnings before income taxes
Adjusted provision for income taxes	Provision for income taxes
Adjusted net earnings attributable to CDK	Net earnings attributable to CDK
Adjusted diluted earnings attributable to CDK per share	Diluted earnings attributable to CDK per share
Adjusted EBITDA	Net earnings attributable to CDK
Adjusted EBITDA margin	Net earnings attributable to CDK margin
Free cash flow from continuing operations	Net cash flows provided by operating activities