Discovery and WarnerMedia to Combine

May 17, 2021

© 2021 AT&T Intellectual Property. AT&T and AT&T Globe logo are registered trademarks and service marks of AT&T Intellectual Property and/or AT&T affiliated companies. All other marks are the property of their respective owners.



Call Participants

John Stankey Chief Executive Officer, AT&T

Pascal Desroches Chief Financial Officer, AT&T

David Zaslav President and CEO, Discovery

Dr. Gunnar Wiedenfels Chief Financial Officer, Discovery

Cautionary Language Concerning Forward-looking Statements

Information set forth in this communication, including financial estimates and statements as to the expected timing, completion and effects of the proposed transaction between AT&T, Magallanes, Inc. ("Spinco"), and Discovery, Inc. ("Discovery") constitute forward-looking statements within the meaning of the safe harbor provisions of the Private Securities Litigation Reform Act of 1995. These estimates and statements are subject to risks and uncertainties, and actual results might differ materially. Such estimates and statements are subject to risks and uncertainties, and actual results might differ materially. Such estimates and statements are not limited to, statements about the benefits of the transaction, including future financial and operating results, the combined Spinco and Discovery company's plans, objectives, expectations and intentions, and other statements that are not historical facts. Such statements are based upon the current beliefs and expectations of the management of AT&T and Discovery and are subject to significant risks and uncertainties that could give rise to the termination of the proposed transaction; the risk that Discovery stockholders may not approve the transaction proposals; the risk that the necessary regulatory approvals may not be obtained or may be obtained subject to conditions that are not anticipated, risks that any of the esperation; inscorting ransaction may not be satisfied in a timely manner; risks that the anticipated tax treatment of the proposed transaction; so the proposed transaction; of the proposed transaction; of the proposed transaction; of the separation of the proposed transaction; and costs related to the implemented; there is that the integration of the separation is not obtained; risks related to optential litigation brought in connection with the proposed transaction; of the businesses included in the separation; financial condition and the industry in which it operates; risks related to disruption of management time from ongoing business operations due to

These risks, as well as other risks associated with the proposed transaction, will be more fully discussed in the proxy statement/prospectus that will be included in the registration statements that will be filed with the SEC in connection with the proposed transaction. Discussions of additional risks and uncertainties are contained in AT&T's and Discovery's filings with the Securities and Exchange Commission. Neither AT&T nor Discovery is under any obligation, and each expressly disclaims any obligation, to update, alter, or otherwise revise any forward-looking statements, whether written or oral, that may be made from time to time, whether as a result of new information, future events, or otherwise. Persons reading this announcement are cautioned not to place undue reliance on these forward-looking statements which speak only as of the date hereof.

This presentation may contain certain non-GAAP financial measures. Reconciliations between the non-GAAP financial measures and the GAAP financial measures are available on slide 17 of this presentation, and respective company websites (AT&T's investor relations website: https://investors.att.com. Discovery's investor relations website: https://investor.relations)

Additional Information and Where to Find It

This communication may be deemed to be solicitation material in respect of the proposed transaction between AT&T, Spinco, and Discovery. In connection with the proposed transaction, AT&T, Spinco and Discovery intend to file relevant materials with the Securities and Exchange Commission ("SEC"), including a registration statement on Form S-4 by Discovery that will contain a prospectus of Discovery and Spinco that also constitutes a proxy statement of Discovery, and a registration statement by Spinco. This communication is not a substitute for the registration statements, proxy statement/prospectus or any other document which AT&T, Spinco or Discovery may file with the SEC. STOCKHOLDERS OF AT&T AND DISCOVERY ARE URGED TO READ ALL RELEVANT DOCUMENTS FILED WITH THE SEC, INCLUDING THE REGISTRATION STATEMENT AND PROXY STATEMENT/PROSPECTUS, BECAUSE THEY WILL CONTAIN IMPORTANT INFORMATION ABOUT THE PROPOSED TRANSACTION. Investors and security holders will be able to obtain copies of the proxy statement/prospectus (when available) as well as other filings containing information about AT&T, Spinco and Discovery, without charge, at the SEC's website, http://www.sec.gov. Copies of documents filed with the SEC by AT&T or Spinco will be made available free of charge on AT&T's investor relations website at https://investors.att.com. Copies of documents filed with the SEC by Discovery will be made available free of charge on Discovery.com/investor-relations.

No Offer or Solicitation

This communication is for informational purposes only and is not intended to and does not constitute an offer to sell, or the solicitation of an offer to subscribe for or buy, or a solicitation of any vote or approval in any jurisdiction, nor shall there be any sale, issuance or transfer of securities in any jurisdiction in which such offer, sale or solicitation would be unlawful, prior to registration or qualification under the securities laws of any such jurisdiction. No offer of securities shall be made except by means of a prospectus meeting the requirements of Section 10 of the Securities Act of 1933, as amended, and otherwise in accordance with applicable law.

Participants in Solicitation

AT&T and its directors and executive officers, and Discovery and its directors and executive officers, may be deemed to be participants in the solicitation of proxies from the holders of Discovery capital stock and/or the offering of Discovery securities in respect of the proposed transaction. Information about the directors and executive officers of AT&T is set forth in the proxy statement for AT&T's 2021 Annual Meeting of Stockholders, which was filed with the SEC on March 11, 2021. Information about the directors and executive officers of Discovery's 2021 Annual Meeting of Stockholders, which was filed with the SEC on April 30, 2021. Investors may obtain additional information regarding the interest of such participants by reading the proxy statement/prospectus regarding the proposed transaction when it becomes available.

AT&T to merge WarnerMedia with Discovery



- WarnerMedia and Discovery to combine operations to create a global entertainment leader
- David Zaslav to be CEO of new company

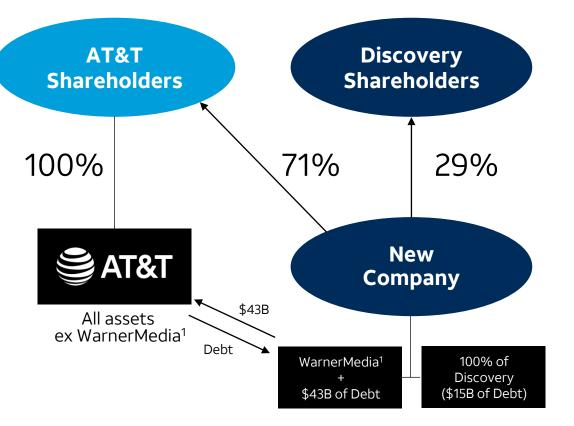
Transaction Rationale

- Unlocks significant value for AT&T shareholders
- Positions Discovery shareholders with enhanced long-term growth
- Accelerates HBO Max and discovery+'s global plans for direct-to-consumer
- Creates one of the deepest content libraries in the world
- Unites complementary content and brands across the most popular programming categories
- Expects to generate \$3B+/year in synergies that can be reinvested into content and DTC



Transaction Summary

Resulting Structure



1 Excludes certain assets including Xandr and Crunchyroll

- Structured as Reverse Morris Trust transaction, AT&T to spin/split out WarnerMedia¹ which will merge into Discovery
- Discovery to contribute 100% of its business and receive 29% of common equity
- AT&T will receive \$43B (subject to adjustment) in a combination of cash, debt securities, and WarnerMedia's retention of certain debt
- AT&T shareholders to receive 71% of common equity distributed via shares of stock
- Unlocks value in WarnerMedia; shareholders can participate in potential upside of New Company

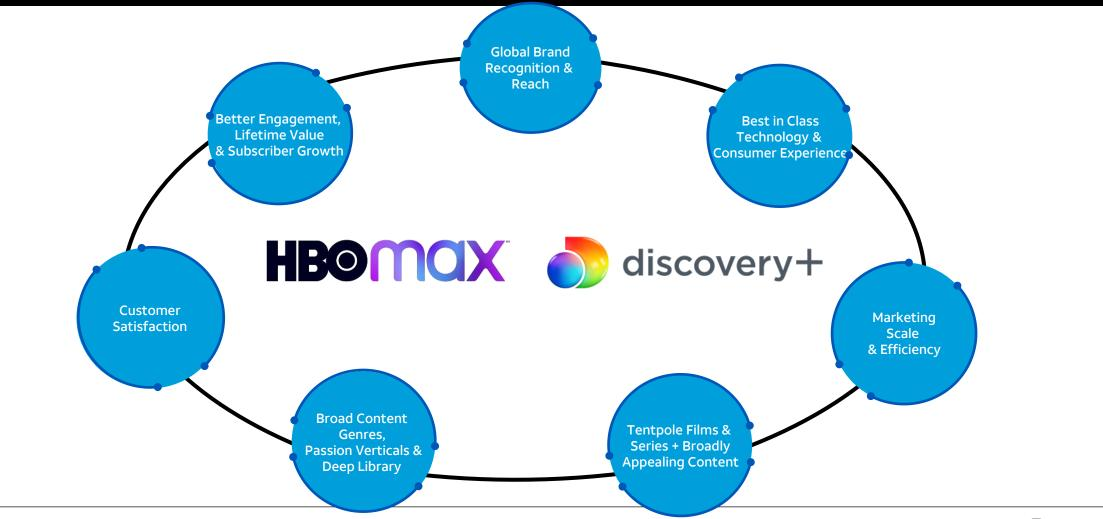


Discovery + WarnerMedia

David Zaslav and Dr. Gunnar Wiedenfels

Combination Significantly Enhances DTC Presence Across Key Criteria





Siscovery

Compelling Collection of Personalities, Franchises and IP


Discovery + WARNERMEDIA

- Largest library with ~200k hours of video content
- Leading scripted and unscripted content portfolio
- Available in 220+ countries and territories and 50 languages
- High quality production capabilities of Warner Brothers studio
 - #1 TV studio by revenue and volume
 - Top 2 movie studio by box office 11 of the last 12 years
- Premium sports rights in U.S., Europe and Latin America



Enhances Global Linear Business





- Portfolio positioned as stronger partner to advertising and distribution counterparts
- Combined company pay TV portfolio reach can compete with combined pay and broadcast network reach of other global players
- News, sports, scripted and unscripted combined portfolio addresses key programming genres of the linear ecosystem
- Significant overlapping and duplicative expense base can be rationalized to drive efficiency







Greater scale with ~\$52B of expected revenue and ~\$14B of expected adjusted EBITDA[†] in 2023

Targeting \$15+ billion of DTC revenues in 2023

Significant synergies with \$3+ billion of expected run-rate cost savings

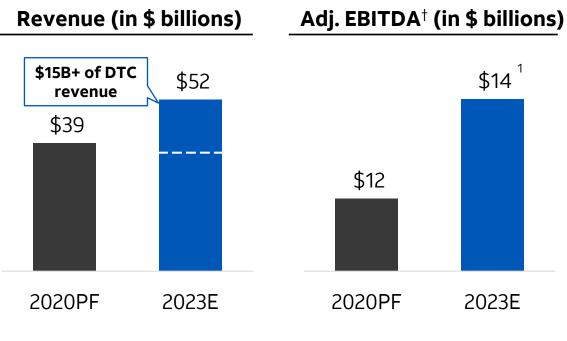
Robust FCF[†] supports deleveraging, reinvestment and financial flexibility

Committed to maintaining investment grade ratings



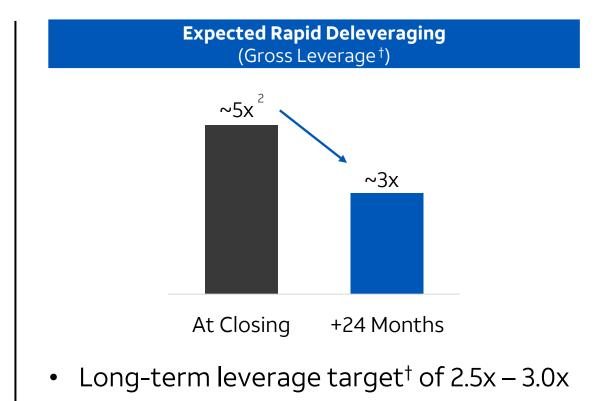
Financial Overview





- **~60%** FCF[†] conversion
- 1. Includes phase-in of synergies assuming mid-2022 closing

2. Based on trailing twelve months adjusted EBITDA assuming mid-2022 closing and excludes synergies





AT&T Post Transaction

John Stankey and Pascal Desroches

AT&T Going Forward

AT&T's Deliberate Market Focus

This transaction is the right move for our shareholders

Provides financial flexibility required to be the leader in broadband connectivity across all the U.S.

Focuses our management team to execute on AT&T's efficiency and effectiveness transformation

Simplifies AT&T investment thesis and aligns assets with appropriate investor base



5G Wireless

Expect 200M POPs covered with C-Band by end of 2023



AT&T Fiber

Plan to expand reach to 30 million customer locations by end of 2025

Positions AT&T for revenue growth, margin expansion, and earnings growth



AT&T Post Transaction Financial Profile

Focused operational execution

Mobility

- Retain focus on continued profitable market share gains
- Invest transformation savings into customer growth and retention of our high-quality base
- Accelerate investment to support next generation
 network services

Fiber broadband

- Double total addressable market for fiber
- Accelerate consumer penetration and improve business adoption

Annualized Proforma Growth Expectation

<u>**'22 – '24 CAGR**</u>†A1

digit %

REVENUES	Low single digit %	•	Wireless service and broadband revenue growth
ADJ EBITDA ^{†A2}	Mid single digit %	•	Strong ROI from Mobility and Fiber investments Mobility and broadband revenue growth and cost transformation
	Mid single	•	EBITDA growth and lower interest

ADJ EPS^{†A3}

† See notes slide 17



expense from reduced debt

AT&T Post Transaction Capital Allocation Strategy

Investing for Growth

- Success-based Fiber expansion
- 5G capacity acceleration
- Investing for growth based on highest return
- Flexibility for optimal value creation

Attractive Dividend

 Targeting dividend payout ratio^{†A4} of 40-43% on anticipated free cash flow^{†A4} of \$20B+

Debt Reduction

- \$43B net debt reduction at close
- Expected net debt to adj EBITDA^{†A5}:
 2.6x range after close
 Below 2.5x by end of 2023
- Optionality to repurchase shares

Focused Total Return Strategy

† See notes slide 17



Q&A





Notes

A1. CAGR is Compound annual growth rate.

A2. EBITDA is operating income before depreciation and amortization.

A3. The company (AT&T) expects adjustments to 2021-2024 reported diluted EPS to include mergerrelated amortization (\$4.3 billion for 2021 and approximately \$1 billion per quarter in 2022 until closing of the transaction) and other adjustments, a non-cash mark-to-market benefit plan gain/loss, and other items. The company expects the mark-to-market adjustment, which is driven by interest rates and investment returns that are not reasonably estimable at this time, to be a significant item. AT&T's 2021 EPS depends on future levels of revenues and expenses which are not reasonably estimable at this time. Accordingly, we cannot provide a reconciliation between these projected non-GAAP metrics and the reported GAAP metrics without unreasonable effort.

A4. Dividend payout ratio is total dividends paid divided by free cash flow. Free cash flow is a non-GAAP financial measure that is frequently used by investors and credit rating agencies to provide relevant and useful information. Free cash flow is cash from operating activities minus capital expenditures. Due to high variability and difficulty in predicting items that impact cash from operating activities and capital expenditures, the company is not able to provide a reconciliation between projected free cash flow and the most comparable GAAP metric without unreasonable effort.

A5. Net Debt is calculated by subtracting cash and cash equivalents from the sum of debt maturing within one year and long-term debt. Net Debt to adjusted EBITDA ratios are non-GAAP financial measures that are frequently used by investors and credit rating agencies to provide relevant and useful information. Our Net Debt to Adjusted EBITDA ratio is calculated by dividing the Net Debt by the sum of the most recent four quarters of Adjusted EBITDA. Adjusted EBITDA estimates depend on future levels of revenues and expenses which are not reasonably estimable at this time. Accordingly, we cannot provide a reconciliation between Adjusted EBITDA and the and the most comparable GAAP metric without unreasonable effort.

D1. Free cash flow, gross leverage, net leverage and adjusted EBITDA are non-GAAP financial measures frequently used by investors and credit rating agencies to provide relevant and useful information. Free cash flow is cash from operating activities minus capital expenditures. Due to high variability and difficulty in predicting items that impact cash from operating activities and capital expenditures, we are not able to provide a reconciliation between projected free cash flow and the most comparable GAAP metric without unreasonable effort. Gross leverage is calculated by dividing total debt by the sum of the most recent four quarters Adjusted EBITDA. Net leverage is calculated by dividing net debt (total debt less cash) by the sum of the most recent four quarters Adjusted EBITDA and the most comparable GAAP metric without are not reasonably estimable at this time. Accordingly, we are not able to provide a reconciliation between adjusted EBITDA and the most comparable GAAP metric without unreasonable effort. In addition, pro forma free cash flow, net leverage and adjusted EBITDA for the combined entity are estimates only and we are not able to provide a reconciliation between the most comparable GAAP metrics without unreasonable effort.



AT&I