Q2 2021 Results

July 28, 2021



Forward Looking Statement and Non-GAAP Financial Information

This presentation contains statements about the Company's future plans and prospects that constitute forward-looking statements for purposes of the safe harbor provisions under the Private Securities Litigation Reform Act of 1995. Actual results may differ materially from those indicated as a result of various important factors, including those discussed in the Company's most recent annual report on Form 10-K and reports on Form 10-Q and Form 8-K. These documents are available on the SEC's website, on the Bristol-Myers Squibb website or from Bristol-Myers Squibb Investor Relations.

In addition, any forward-looking statements represent our estimates only as of the date hereof and should not be relied upon as representing our estimates as of any subsequent date. While we may elect to update forward-looking statements at some point in the future, we specifically disclaim any obligation to do so, even if our estimates change.

This presentation includes certain non-generally accepted accounting principles (GAAP) financial measures that we use to describe our company's performance. The non-GAAP information presented provides investors with additional useful information but should not be considered in isolation or as substitutes for the related GAAP measures. Moreover, other companies may define non-GAAP measures differently, which limits the usefulness of these measures for comparisons with such other companies. We encourage investors to review our financial statements and publicly-filed reports in their entirety and not to rely on any single financial measure. An explanation of these non-GAAP financial measures and a reconciliation to the most directly comparable GAAP financial measure are available on our website at bms.com/investors.

Also note that a reconciliation of certain forward-looking statements, however, is not provided due to no reasonably accessible or reliable comparable GAAP measures for such statements and the inherent difficulty in forecasting and quantifying such statements that are necessary for such reconciliation.

Bristol Myers Squibb O2 2021 Results



Q2 2021 Results



Giovanni Caforio

Board Chair and Chief Executive Officer

Q2 2021 Performance

Operational Performance

Strong commercial execution

- Sales of \$11.7B in Q2; +16% YoY, +13% ex-FX
- Strong momentum with launches for I-O and new product portfolio

Pipeline Execution

Significant milestones

- Solid Tumors: Opdivo U.S. approval in adj. EC/GEJ & positive CHMP opinion; Opdivo in adj. MIBC PDUFA Sep 3, 2021
- **Hematology:** Positive data for Breyanzi in 2L TE LBCL; Abecma positive CHMP opinion in 4L+ MM; iberdomide + dex in 4L+ MM data in-house
- Immunology: Zeposia U.S. approval in moderate-to-severe UC
- CV: Milvexian (FXIa inhibitor) Ph 2 TKR data in-house

Financial Strength

Strong financial results and outlook

- Continued revenue and EPS growth
- Reaffirm 2021 Revenue and Non-GAAP EPS guidance
- Balance sheet strength and strong cash flow generation; debt repayments of ~\$5.7B & executed share repurchases of ~\$3B YTD

Business Development

Licensed anti-TIGIT bispecific antibody program w/ Agenus & FRα ADC collab w/ Eisai

Execution Scorecard

Financial Expectations

- 2020-2025:
 - Low to mid-single digit revenue CAGR*
 - Low double-digit revenue CAGR for Continuing business*
- Operating margins low to mid 40%s**
- ~\$3B of synergies by end of 2022
- \$45B \$50B of freecash flow 2021-2023**

On track based on 2021 guidance

2021 Key Milestones

| Opdivo (+/- Yervoy) | U.S./EU expected approvals: 1L RCC (9ER) , 1L GC (649, O+Chemo) adj Eso (577) adj MIBC (274) |
|---------------------|--|
| | adj Eso (577) adj MIBC (274) |
| | 1L Esophageal (CM-648) |
| | Opdivo return to annual growth |
| Relatlimab | 1L Melanoma w/ Opdivo Ph3 |
| Breyanzi | 3L+ DLBCL U.S. 🗸 / EU approval |
| | 2L TE ✓ and TNE DLBCL |
| | 3L+ CLL |
| Abecma | 4L+ MM U.S.¹ 	✓ / EU approval |
| lberdomide + dex | 4L+ MM Ph 1b/2a ◀ |
| Deucravacitinib | PsO (2 nd study) Ph3 √ & U.S. filing |
| | UC Ph2 (POC) |
| Zeposia | UC U.S. 🗸 / EU approval |
| Cendakimab | Initiation of Ph3 |
| Factor XIa inh. | Total Knee Replacement VTEp Ph2 (POC) |
| Mavacamten | oHCM U.S. filing √ & approval² |

2022/2023 Key Milestones

| Opdivo (+/- Yervoy) | <i>Metastatic</i> 1L HCC (CM-9DW) |
|---------------------|--|
| | <i>Adjuvant</i> Neo-adj Lung EFS (CM-816) Peri-adj Lung (CM-77T) |
| Bempeg | 1L melanoma³ & 1L renal |
| Breyanzi | 3L+ Follicular lymphoma |
| Abecma | 3L+ MM (KarMMa-3) Ph3 |
| | 2L+ MM (KarMMa-2) POC |
| CC-92480 | 4L+ MM Ph1/2 |
| CC-93269 (TCE) | Initiation of pivotal trial |
| Deucravacitinib | PsO U.S./EU approval |
| | CD & Lupus Ph2 (POC) |
| Zeposia | CD Ph3 |
| Factor XIa inh. | Secondary Stroke Prevention Ph2 (POC) |
| Reblozyl | 1L MDS (ESA naïve) COMMANDS Ph3 |
| Ph 1/2 Pipeline | >20 POC decisions |
| | |

To be expanded to include regulatory milestones pending future registrational successes

² PDUFA January 28, 2022 ³ Expected in 2022

Continued portfolio renewal into 2H of decade

Launch Portfolio Best / first-in-class assets











Anticipated Launches

deucravacitinib

mavacamten

relatlimab

\$20B-\$25B NRA revenue potential in 2029*

+ relatlimab

Future growth opportunities

 Additional mid-to late-stage pipeline, including:

iberdomide milvexian

- Diverse early-stage pipeline
- Balance Sheet strength for additional BD opportunities



Q2 2021 Results



David Elkins

Chief Financial Officer

Strong performance in key franchises

| Q2 Sales | Net Sales \$ in Billions | Vs. Prior Year |
|--|-----------------------------|-------------------|
| Revimid* (lenalidomide) capsules | ^{\$} 3.2 | ▲ 11 % |
| Eliquis apixaban | ^{\$} 2.8 | ▲ 29 % |
| OPDIVO TAME (nivolumab) | ^{\$} 1.9 | ▲ 16% |
| Pomalyst (pomalidomide) _{lassus} | ^{\$} 0.9 | ▲ 15% |
| ORENCIA* (abatacept) | \$0.8 | ^ 9% |
| SPRÝCEL™ dasatinib ®CO == dasatinib | ^{\$} 0.5 | ▲ 6% |
| YERVOY (ipilimumab) Injection for intravenous infusion | ^{\$} 0.5 | ▲ 38% |
| Abraxane [*] | \$0.3 | ▼ 4% |

| YTD Sales | Net Sales \$ in Billions | Vs. Prior Year | | |
|---|-----------------------------|-------------------|--|--|
| Reviimid* (lenalidomide) capaules | ^{\$} 6.1 | △ 6% | | |
| Eliquis apixaban | ^{\$} 5.7 | ▲ 18% | | |
| OPDIVO (nivolumab). ARCHOMONIMARIZOS DE Trujus. | \$3.6 | △ 6% | | |
| Pomalyst (pomalidomide) appuas | ^{\$} 1.6 | ▲ 12 % | | |
| ORENCIA" (abatacept) | ^{\$} 1.6 | ▲ 7% | | |
| SPRÝCEL [®] dasatinib @@@g | ^{\$} 1.0 | ▼ 2% | | |
| YERVOY. (ipilimumab) Injection for intravenous infusion | ^{\$} 1.0 | ▲ 26% | | |
| Abraxane | ^{\$} 0.6 | - 0% | | |
| | | | | |

Q2 2021 Total Sales: \$11.7B, up 16% & 13% ex-FX

YTD 2021 Total Sales: \$22.8B, up 9% & 7% ex-FX

Q2 2021 Results

Q2 2021 Eliquis performance



US: Continued significant demand growth

- Q2 sales up 26% vs PY; 16% YTD
 - Continued strong underlying demand
 - ~14% TRx growth

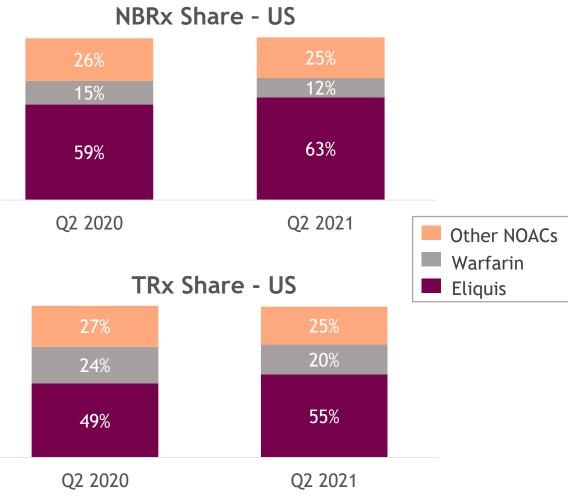
International: Strong demand growth

 Continues to be #1 OAC in key markets with future growth

Significant future growth opportunity

Expect to continue to grow share within an expanding class





Q2 2021 Results

Rx Source: Symphony Health

Q2 2021 Opdivo performance

Global net sales up 16% in Q2

U.S.

- Return to growth (+13% vs. PY)
- 1L lung* shares in low double-digits
- Leadership position in 1L renal enabled by O+Cabo
- Strong early launches in Upper GI

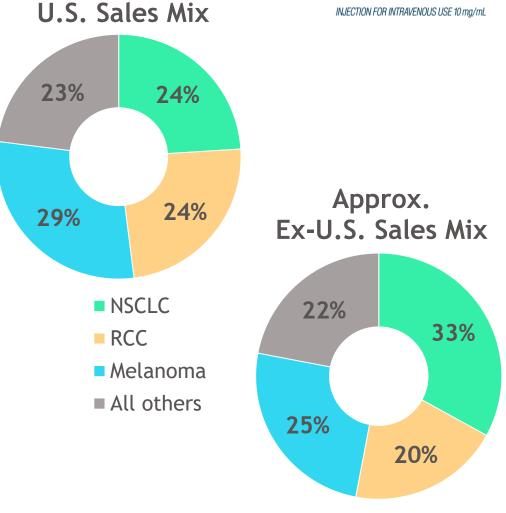
International

Momentum from new launches, FX, improved COVID dynamics vs. PY

Near term growth drivers

- Momentum from recent launches
- Potential next launches: adjuvant bladder (CM-274),
 1L esophageal (CM-648)





Approx.

Note: percentages approximate based on tumor ranges

Q2 2021 Multiple Myeloma performance

Global sales growth of 11%

- •
- US sales growth of 6%
 - Increased use of triplet regimens & longer treatment duration
 - Recovery to pre-COVID levels in NRx
 - International sales growth of 24%
 - Demand from triplets & maintenance use
 - Improved COVID dynamics & FX

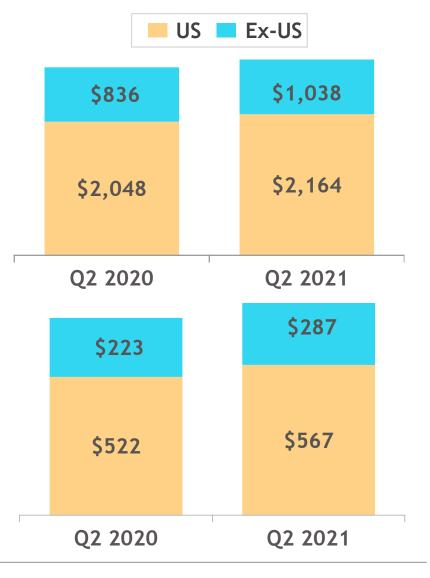
Global sales growth of 15%



(lenalidomide) capsules

 Demand growth from new triplet regimens and use in earlier lines

Global Net Sales



Advancing new product launches



- Continued transition from initial bolus to underlying incidence demand
- Remain focused on new patients earlier in their treatment journey & dose optimization
- Expansion in global markets

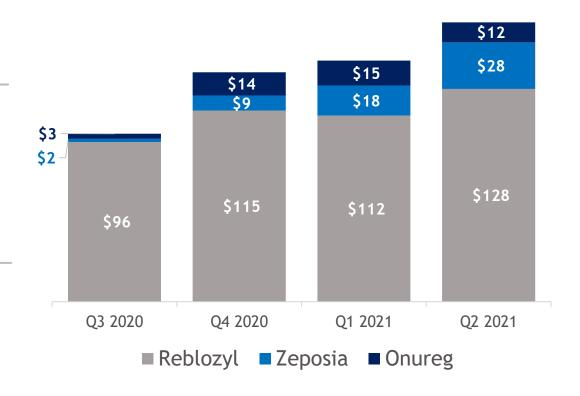


- #1 S1P modulator in written Rx in MS
- Acceleration of Rx to commercial demand
- UC approved in the U.S. positive physician receptivity
- MAA under review



- Strong demand growth sequentially
- Establishing profile in 1L response maintenance setting in AML
- Approved by EC June 2021

Q2 2021 Global Net Sales



Cell Therapy Performance

Two differentiated CAR T products, now in the marketplace



Best-in-class CD19 CAR T

Global net sales: \$17M



First-in-class BCMA CAR T Global net sales: \$24M

- Rapid site activation (>65 sites)
- Strong demand and physician awareness

New Launch Sales Performance

- Contributed \$225M in Q2'21
- Approaching ~\$1B annual run rate
- Strong outlook for future growth



Q2 2021 Financial Performance

| | US G | SAAP | Non-GAAP | | |
|--|---------|---------|----------|---------|--|
| \$ in billions, except EPS | Q2 2021 | Q2 2020 | Q2 2021 | Q2 2020 | |
| Total Revenues, net | 11.7 | 10.1 | 11.7 | 10.1 | |
| Gross Margin % | 79.0% | 73.4% | 79.8% | 80.5% | |
| MS&A | 1.9 | 1.6 | 1.9 | 1.6 | |
| R&D | 3.3 | 2.5 | 2.3 | 2.2 | |
| Effective Tax Rate | 31.7% | 104.9% | 16.9% | 13.8% | |
| Diluted EPS | 0.47 | (0.04) | 1.93 | 1.63 | |
| Diluted Shares Outstanding (# in millions) | 2,252 | 2,263 | 2,252 | 2,297 | |

Significant financial flexibility to support a balanced approach to capital allocation

| \$B | Q2 2021 |
|-------------------|---------|
| Total Cash** | \$13.1B |
| Total Debt | \$45.2B |
| Net Debt Position | \$32.0B |

O2 2021 Results

Future innovation through business development

- Strategically Aligned
- Scientifically Sound
- Financially Attractive

Committed to reducing debt

- ~\$5.7B in debt reduction YTD
- Maintain strong investment-grade credit ratings

Returning capital to shareholders

- Continued dividend growth*
- \$3B \$4B total share repurchase planned; executed ~\$3B YTD & remain opportunistic in 2H

2021 Guidance Details

Q2 2021 Results

| | GAAP | Non-GAAP | | | | |
|----------------|----------------------------|----------------------------|--|--|--|--|
| Net Sales | High single-digit increase | High single-digit increase | | | | |
| Gross Margin % | ~79% | ~80% | | | | |
| MS&A Expense | In line with 2020 | Low single-digit increase | | | | |
| R&D Expense | Low single-digit decrease | Mid single-digit increase | | | | |
| Tax Rate | ~23% | ~16% | | | | |
| Diluted EPS | \$2.77-\$2.97 | \$7.35 - \$7.55 | | | | |

Non-GAAP EPS reaffirmed

Q&A



Giovanni Caforio, M.D. Board Chair, Chief Executive Officer



Chris Boerner, Ph.D. Executive VP, Chief Commercialization Officer



David Elkins
Executive VP,
Chief Financial Officer



Samit Hirawat, M.D. Executive VP, Chief Medical Officer, Global Drug Development

2021 News Flow

| Asset | Timing |
|--|-------------------------------------|
| Opdivo Approval in 1L renal (CM-9ER) | Approved in U.S., E EU |
| Opdivo Approval in 1L gastric (CM-649) | Approved in U.S. |
| Opdivo Approval in adjuvant esophageal (CM-577) | Approved MAA under review |
| Opdivo Approval in adjuvant MIBC (CM-274) | PDUFA date September 3, 2021 |
| Opdivo CM-648 in 1L esophageal | Positive topline April 2021 |
| Relatlimab + Opdivo vs Opdivo mono 1L Melanoma CA224-047 | Positive topline March 2021 |
| Breyanzi Approval in 3L+ LBCL | Approved in U.S. MAA under review |
| Breyanzi 2L DLBCL | Positive topline June 2021 |
| 3L+ CLL | 2H 2021 |

| Asset | Timing |
|---|---|
| Abecma Approval in 4L+ MM | Approved in U.S. ¹ MAA under review |
| Zeposia Approval in UC | Approved in U.S ✓ MAA under review |
| iberdomide + dex | Data in-house ² |
| deucravacitinib Psoriasis Ph3 POETYK PSO-2 (IM011-047) | Positive topline Feb 2021 |
| deucravacitinib Ph2 POC in UC | 2H 2021 |
| milvexian (FXIa inhib) POC in VTEp for total knee replacement | Data in-house ² |
| mavacamten Obstructive HCM | PDUFA date January 28, 2022 ✓ |
| | |
| | |

رااً، Bristol Myers Squibb

| Active Clinic | al Devel | opment | Portfolio |) F | hase 1 | Pha | se 2 | Phase 3 | Marke | ted |
|----------------------|-----------------------------|-----------------------------|------------------------------|--------------------------|------------------|-----------------------------------|-----------------------------|---------------------------|--|---|
| Oncology | AHR Antagonist (Ikena)** | Anti-NKG2A | Anti-TIM3 | motolimod | | Anti-CTLA-4 NF | BET Inhibitor* | bempegal- desleukin | | |
| Oncology | Anti-CCR8 | Anti-OX40 | AR LDD | NLRP3 Agonist | | Anti-CTLA-4 Probody | (CC-90010) FRα ADC | linrodostat | OPDIVO.* | YERVOY |
| | Anti-CTLA-4 NF-Probody | Anti-SIRPa* | CD3xPSCA (GEMoaB)** | STING Agonist | | Anti-Fucosyl GM1 | LSD1 | subcutaneous nivolumab | (nivolumab) OLECTION FOR INTERVENOUS USE TO PROJECT. | (ipilimumab) Injection for intravenous infusion |
| | Anti-IL8 | TIGIT Bispecific (Agenus)** | IL-12 Fc | TGFB Inhibitor | | Anti-TIGIT | Inhibitor* | relatlimab* | | |
| Harratalan. | A/I CELMoD (CC-99282) | BCMA NKE | ROR1 CAR T | CD22 ADC (TriPhase)** | | A/I CELMoD | | | Revlimid | Pomalysť (pomalidomide) capsules |
| Hematology | CK1α CELMoD | BCMA TCE | BCMA NEX T | CD3xCD33 (GEMoaB)** | | (CC-92480) BET Inhibitor | | | Emp | liciti. lotuzumab) |
| | GSPT1 CELMoD (CC-90009) | BCMA CAR T (bb21217) | CD19 NEX T | CD33 NKE | | (BMS-986158) iberdomide | | | Reblozyl® (luspatercept-aamt) for injection 25mg - 75mg | ONUREG (azacitidine) tablets |
| | BCMA ADC | GPRC5D CAR T | BET Inhibitor* (CC-95775) | CD47xCD20 | | | | | Abecma* INRE (fedratinit fedratinit fedratin | Breyanzi |
| Cardiovascular | FXIa Inhibitor | FPR-2 Agonist | Cardiac Myosin | ROMK Inhibitor | | danicamtiv | milvexian | mavacamten | Eliq | iuis. |
| | | | | | FA-Relaxin | (FXIa Inhibitor) | mavacameen | l ar | apixaban | |
| Immunology | Anti-CD40 | IL2 Mutein | MK2 Inhibitor | TLR 7/8 Inhibitor | TYK2 Inhibitor | branebrutinib | | deucravacitinib | ORENCIA* | √ ZEPOSIA. |
| | IL2-CD25 | Imm. Tolerance (Anokion)** | S1PR1 Modulator | TYK2 Inhibitor | (Nimbus)** or | iberdomide | | cendakimab | (abatacept) | (ozanimod) ¹⁹² mg capsules |
| Fibracia | NIME 4 | | | | | HSP47 | LPA ₁ Antagonist | | | |
| Fibrosis | NME 1 | | | | | JNK Inhibitor | pegbelfermin | | | |
| Neuroscience | Anti-Tau (Prothena)** | BTK Inhibitor | FAAH/MGLL Dual Inhibitor | | | | | | | |
| COVID-19 | | | | | | SARS-CoV-2 mAb Duo | | | Data as | s of July 21, 2021 |